Matthias Dietrich, Product engineer cement additives, Sika Services AG, Zürich

Performance enhancer for Portland Limestone Cement (PLC)

The motives to replace clinker with supplementary cementitious materials (SCM) are well known. However, granulated blast furnace slag, natural pozzolanes, qualified fly ash and further SCM have a limited availability; the total potential replacement of the global clinker production is less than 30%. Limestone is increasingly being used as a component in Portland-Limestone cements: Sika offers an additive to enhance grinding and performance.

Limestone has a rising recognition as a supplementary cementitious material (SCM) thanks to the following advantages:

- Cost effectiveness;
- Ease of availability;
- Short transportation distance;
- Unlimited shelf life;
- Unaffected by outdoor exposure;
- Good grindability.

Standards

In many European countries (e.g. Italy, France, Switzerland) portland-limestone cements (PLC) are broadly accepted and have reached a market share of much more than 60%.

- Two circumstances encouraged this development: • The local availability of limestone - and the low
- volumes of other SCMs;The European cement standard EN 197-1 which
- includes:

CEM II/A-LL allowing a limestone content up to 20%;

CEM II/B-LL with a limestone content up to 35%. Nowadays these cements are not only used for the production of inferior concrete classes but can be accredited for concrete of many exposition classes according EN 206-1. Limits are often set due to marketing policy, tradition or special applications.

After an extensive review of research data and based on European and Canadian experience, the standard Committee revised ASTM C595 and introduced in 2012 the cement type IL with a limestone content up to 15%. It was found that portlandlimestone cement (with 15% limestone) achieves equivalent concrete strength and durability to Ordinary Portland Cement.

Mechanical strength

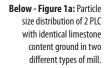
The mechanical strength of portland cement (PC) cannot be compared with portland-limestone ce-

ment without a discussion about the fineness of clinker and limestone. Is it correct to compare a PC with a PLC with the same specific surface (Blaine), with the same sieve retention or with the same particle size distribution? Even if it would be possible to produce portland cement and portland-limestone cement with an identical particle size distribution (PSD), it has to be considered that the laser method is based on the assumption that all particles have a spherical shape, which neither ground limestone nor clinker really have.

As limestone is much easier to grind than clinker, the fine limestone particles enrich the PSD segment where clinker is less present.^{1,4} Therefore the filler effect (dense particle packing), the faster precipitation of dissolved hydrates on the higher surface and further effects can improve the mechanical strength of PLC up to a limited content of limestone. This limit depends on the quality of the ingredients and further parameters: an addition of 5% is on the safe side.²

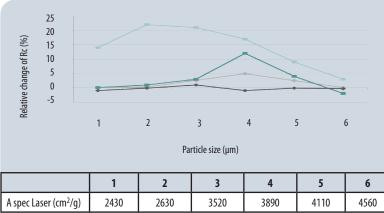
In practice, portland-limestone cement is ground to a higher fineness compared to portland cement. An increase of Blaine in the range of 100cm²/g is necessary to compensate for the strength reduction resulting from the addition of 1% limestone.³

The mill type and process system play an important role. Intergrinding (co-grinding) in classical ball mills (closed system) leads to a broad PSD, which is





GLOBAL CEMENT: PLC ENHANCEMENT



	1	2	3	4	5	6
A spec Laser (cm ² /g)	2430	2630	3520	3890	4110	4560
x' (μm) in RRSB	33.2	29.7	22.6	20.1	18.9	18.8
BET (cm ² /g)	7340	8920	9920	12110	13650	18720

Above - Figure 2: Performance of two strength enhancers (A and B) in function of cement fineness, on six cement samples.

Right - Figure 1b: Fineness parameters of two cements with the same limestone content.

Right - Figure 3: Influence of limestone content on workability of mortar (EN 196-1) at constant w/c-ratio and constant compressive strength.

Sample		1	2	
Mill type		Ball mill, closed system	Vertical roller mill	
Limestone	(%)	17.9	17.4	
x' in RRSB	(µm)	24.6	17.0	
n in RRSB	-	0.87	0.94	
d90	(µm)	57.7	38.8	
d98	(µm)	89.0	56.4	
Density	(kg/dm ³)	2.98	2.96	
A spec Blaine	(cm²/g)	3610	4675	
Retention on 32µm sieve	(%)	20.9	4.5	

Clinker	(%)	86.5	81.5	75.0
Limestone	(%)	9.0	14.0	21.0
Gypsum	(%)	4.5	4.5	4.0
SikaGrind-840	(%)	0.035	0.035	0.035
A spec Blaine	(cm²/g)	3160	3710	4210
Retention on 32µm sieve	(%)	32.1	27.2	19.1
x' in RRSB	(µm)	35.6	28.1	22.1
Flow table spread, 0′	(mm)	194	203	196
Flow table spread, 30'	(mm)	185	192	185
Flow table spread, 60′	(mm)	168	177	173
Compressive strength, 2 days	(MPa)	22.5	23.0	23.1
Compressive strength, 28 days	(MPa)	47.5	47.9	47.4

usually regarded as beneficial, e.g. regarding workability. Nevertheless, above a certain limit the fine limestone has an excessive water adsorbtion and separate grinding (ball mill and mixing equipment) is favoured.⁴ The production of PLC with a Vertical Roller Mill (VRM) is advantageous. A comparison of two cements (CEM II/A-LL 42.5), one ground with a VRM and the other with a ball mill, shows a good performance of the VRM. The fineness parameters clearly indicate that the VRM can produce a higher fineness of the clinker without 'overgrinding' the limestone. Obviously the comparison is not thoroughly correct because clinker, gypsum and limestone come from a different provenance, but both cements have the same limestone content of 17-18%.

In Figure 1a, both PSD graphs show the typical 'shoulder' (range $1-10\mu$ m) coming from the limestone. The clinker in the ball mill is clearly less ground than in the VRM, which will result in lower mechanical strength. Although the VRM grinds the clinker to a higher degree, the fineness of the limestone is not increased proportionally.

Figure 1b, above, shows fineness parameters of two cements with the same limestone content. The particle size distribution as well as the sieve residue clearly indicates that the high fineness is not only due to limestone but also to well-ground clinker.

Strength enhancer

Strength enhancers, based on alkanolamines for example tri-isopropanolamine (TIPA), are widely used in PLC. The effect of TIPA comes from ironchelation which enhances the dissolution of C4AF, thereby increasing the alite surface area. Different mechanisms, including the increased formation of carboaluminates and the influence of the grindability of the minerals are discussed.⁵

The performance of strength enhancers not only depends on the clinker and cement composition but also on the cement fineness. The influence of fineness on the efficiency of two alkanolamines (A and B) was tested with two different portland cements which were ground in the laboratory ball mill of Sika Technology AG (see Figure 2).

Workability

Like compressive strength, the workability of concrete (measured as slump or as flow table spread) is positively influenced by finely ground limestone. Bleeding is generally no issue with PLC. The maximum content of limestone which does not negatively influence the workability depends on the quality of the materials and the particle size distribution of clinker and limestone. In general, the use of up to 15% limestone can improve the workability of concrete and mortar (see Figure 3).

Higher levels of limestone addition require a high specific surface area to compensate the strength loss. Strength enhancers can mitigate the challenge between mechanical strength and workability to a certain extend. Another concept is the use of strength enhancers in combination with a superplasticiser. The use of superplasticisers which resist the mill ambient conditions and maintain the plasticising effect despite storage in alkaline conditions was pioneered by Sika.⁶ Nowadays this approach is recognised and increasingly applied in practice for the production of portland-limestone cements (see Figure 4).

Powder flow properties

It is well known that portland-limestone cement tends to high cohesive resistance, due to the attraction forces between the fine limestone particles. This can hinder the discharge of trucks or silos because solids can generate stagnant zones.

Many empirical test methods such as the angle of repose, the comparison of bulk density or the packset method⁷ have been developed to quantify the flow properties of cement. The pack-set index provides a numerical value to control the force required to overcome the vibration-induced consolidation. The test is an aid to routine control during cement production and is not suitable for specification purposes. The higher the pack-set index, the lower the powder flowability.

The awareness of the characteristics of PLC demands a test device which measures clearly defined physical properties. The ring shear tester⁸ provides defined measurements of the flow properties which are helpful for the development of new cements and the design of silos. In the ring shear tester, the cement sample is contained in an annular shear cell (see Figure 5). A vertical load FN is applied through a thin loading rod on the lid. To shear the sample, the cell rotates relative to the lid (direction ω) and the torque necessary for shearing is determined from the forces F1 and F2 acting in rods fixed to a load beam.

The ratio of consolidation stress to unconfined yield strength is used to characterise the flowability numerically. The larger the flowability number (FFC), the higher the powder flowability.

It is definitely possible to regulate the powder flowability of PLC by cement additives that contain polycarboyxlate ether (PCE) as part of an innovative formulation (Figure 6). Care must be taken to apply the correct dosage. Since the PCEs are very powerful dispersants, the powder flowability can become too high, with negative consequences for instance when cement transport on inclined belts is necessary. The dust load in the grinding station or the capacity of the filter bags can be another limiting factor. The content of PCE in the formulation of SikaGrind can be tailormade to optimise the flow properties.

Durability

The cement type can affect the durability of concrete with and without reinforcement. The major topics are environmental actions and the alkali-silica reaction. The environmental actions are classified according to EN 206-1 into the following exposure classes: XC: Carbonation-induced corrosion;

XS: Chloride-induced corrosion (sea water);

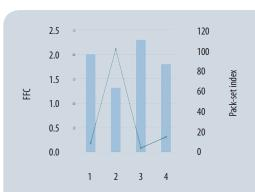
XD: Chloride-induced corrosion (de-icing); XF: Freeze-thaw attack:

XA: Aggressive chemical environments (e.g. Sulphate).

CEM II/A-LL is used in most European countries for all exposure classes except XA.⁹ CEM II/B-LL is on the rise and more and more cement producers achieve approvals for this cement class in all exposure classes except XA.

Corresponding to the Standard Specification for Blended Hydraulic Cements ASTM C595/ C595M-15, Type IL cement is solely not permitted as a moderate (MS) or high (HS) sulphate resistance cement.

The German association of cement producers initiated a research project with the aim to determine



Sample N°		1	2	3	4
Clinker	(%)	100.0	80.0	100.0	80.0
Limestone	(%)	0.0	20.0	0.0	20.0
SikaGrind-870	(%)	0.00	0.00	0.03	0.03
A spec Blaine	(cm²/g)	2515	3295	2670	3575
Retention on 32µm sieve	(%)	32.0	35.6	30.3	30.9
x' in RRSB	(µm)	31.1	26.1	30.3	29.5
Powder Flow, ring shear, FFC	-	2.00	1.32	2.30	1.80
Pack-set index	-	9	101	4	15



Above - Figure 4: The workability is essential for the market acceptance of new cements. Low slump can be improved with PCE in the cement additive.

Left - Figure 6: SikaGrind-870 (PCE-containing strength enhancer) increases the flow properties of cement. The cement samples were prepared in a laboratory mill with constant grinding time, therefore also the fineness increased with the use of SikaGrind.

Ring shear

Pack set



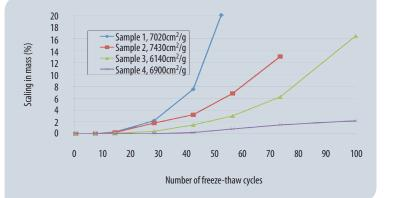
Below - Figure 5: Shear cell of ring shear tester, a Schulze ring shear tester XSMr.

the effects of the particle size distribution on the properties of cements containing limestone and the concretes produced using them^{10, 11}:

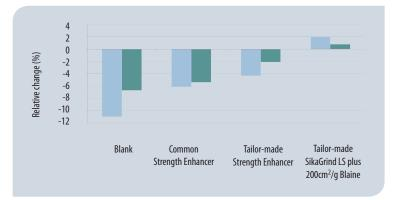
A cement plant produced four PLCs with identical constituents in a ball mill by intergrinding. All cements had a content of 30% limestone. The parameters of mill and separator were adjusted to produce different cement surface (Blaine). An identical concrete mix (cement = 300kg/m³, w/c = 0.60) was used to produce cubes which were

distribution on the ng limestone and em^{10, 11}: rr PLCs with all by inontent s of a the solution of the so

GLOBAL CEMENT: PLC ENHANCEMENT







subjected to the freeze-thaw test according to CEN/ TS 12390-9. The concrete must have less than 10% loss of weight after 100 cycles to fulfill the requirement of the standard. Although the cements N°1 and 2 had a significantly higher surface area according to Blaine they did not comply with the requirement whereas cement N°4, with lower Blaine, achieved the target. Conclusion: The scaling level does not correspond with Blaine, but the particle size distribution of clinker and limestone is essential.

What is the contribution of SikaGrind to durability? Tailor-made SikaGrind for PLC are very efficient grinding aids. The tendency of limestone to

agglomerate is extremely well reduced by SikaGrind, therefor the share of limestone in the segment of very fine particles is reduced but the fineness of the clinker increased. In this way SikaGrind helps to reduce porosity and chloride diffusion which is an important factor to avoid pitting corrosion (Figure 8). Besides, performance SikaGrind enhancer for PLC improve the workability of concrete - a further positive impact on durability as it avoids the formation of e.g. honeycombs in concrete.

Approach with SikaGrind LS

The strategy of SikaGrind LS is to compensate the strength loss with strength enhancers as far as it makes sense and to additionally increase the surface area. Eventual impacts of the higher surface on productivity, powder flowability or workability are reduced by SikaGrind LS.

Summary, conclusion

Practical experience and results of research are in line with the current trend to portland-limestone cement. Ecological and economical aspects make limestone the most interesting secondary cementitious material. At a certain con-

tent of limestone, its positive influence turns and the mechanical strength, the cement powder flowability as well as the durability and the workability of concrete are negatively affected.

Cement additives can be helpful to overcome these issues, but the benefit of strength enhancers is limited. Performance enhancers such as SikaGrind LS can extend the content of limestone in PLC, due to their impact on cement properties and cement production.

References are available from the author at dietrich.matthias@ch.sika.com

Right - Figure 8: Pitting corrosion of reinforcement.

Right - Figure 7: Freeze-

thaw resistance of PLC with

different PSD. Blaine is not

the decisive factor.

Right - Figure 9: CEM II/A-LL 32.5R. Reduction of 6% clinker content.